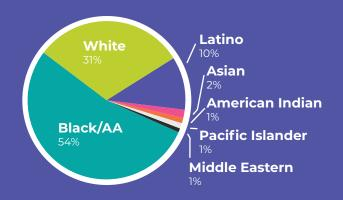


WHO WE SEE

In 2024, AYA saw a total of 792 unique youth. We've seen a 93% increase in young people since pre-COVID (2019). Much of our growth in serving youth has come from increased federal funding over the past 2 years. Hopefully, we will be able to see that growth continue but the future is currently uncertain.



RACE

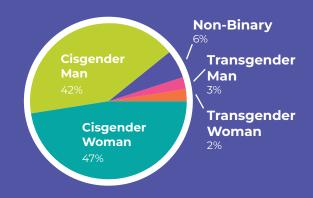
Barriers due to systemic racism in housing and current racial disparities increase the risk of homelessness for people of color.

In Kent County, the general population is made up of 30% BIPOC and Mixed Race, meanwhile, 69% of AYA Youth are BIPOC or Mixed Race.



DISABILITY

Many employers are not accessible or accommodating to employees with disabilities making housing stability difficult for those with a disability and without a support network. In Kent County, only 8% of adults under 65 have a disability while 15% of AYA Members have self-reported a disability.



GENDER

"Limited information exists about the number of transgender people experiencing homelessness...but all the data tells a similar story: transgender people are more likely to be unsheltered than their cisgender peers, and those who are unsheltered have considerably more health and safety challenges than those who are sheltered."*



LGBTQ+ Youth are 120% more likely to experience homelessness.

In Kent County, only 6% of youth publicly identify as LGBTQ+ while 31% of AYA Youth identify as LGBTQ+.



WHAT ARE DCTS?

Direct Cash Transfer (DCTs) is an internationally tested program used as an intervention by giving youth the funds needed to break down barriers to stable housing.

Once youth have received a DCT, AYA offers continued support, equipping youth with the necessary knowledge and tools to work towards stability.

DCT's have been proven to be successful for short term and long term stability - often being the quickest and cheapest way to resolve or prevent homelessness. **792** unique youth supported

425 of AYA youth, roughly 54%, experienced sleeping outside, in a car, or an emergency shelter

Increased accessed to <a>35beds in AYA Housing

\$132,724 distributed to youth through Direct Cash Transfers (DCTs)

90% of youth in AYA housing exit into continued stability

Did you know?

We have partnered with over 35 community partners to expand the resources and programs available to AYA youth in Drop-in and Housing. Below, we have showcased a number of partners.

> **PHYSICAL HEALTH & FOOD ASSISTANCE**







LBGT+

SUPPORT

VERSIDE

EMPLOYMENT & EDUCATION SUPPORT













DHHS

Health Net OF WEST MICHIGAN









































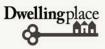
















FINANCIALS

Source of Revenue	Amount	Percentage
General Contributions	\$1,215,782	29%
Corporate Sponsorship	\$313,255	7%
Foundations & Grants	\$2,310,856	55%
Program Revenue	\$47,175	1%
In-Kind Donations	\$254,150	6%
Miscellaneous	\$11,936	0%
Gain on Sale of Fixed Assets	\$67,861	2%
TOTAL	\$4,220,015	100%

Expenses	Amount	Percentage
Youth Programming & Support	\$3,028,787	80%
Management & General	\$371,381	10%
Fundraising	\$395,363	10%
TOTAL	\$3,795,531	100%